CHANGE INSPECTOR VERSION 4.2 RELEASE NOTES

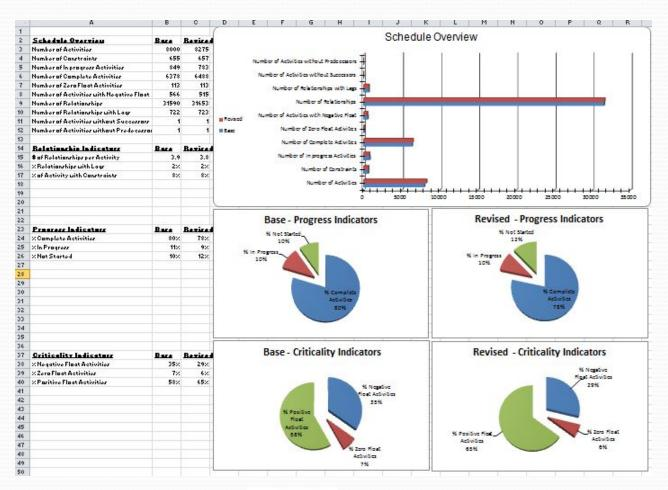
November 11, 2013

What's New in Version 4.2?

- WBS values are included in reports
- Improved excel schedule dashboard which includes progress, criticality, relationship indicators/charts.
- Project Details and Schedule Settings are included as two new reports
- Works with Microsoft Project 2013 files
- Memory usage improvements for large files



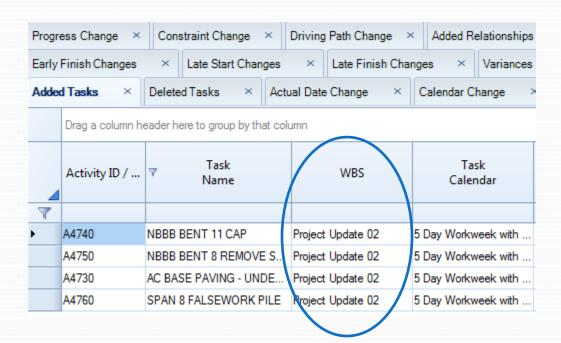
Excel Dashboard





WBS

 WBS values are included both in the datagrid and the excel reports





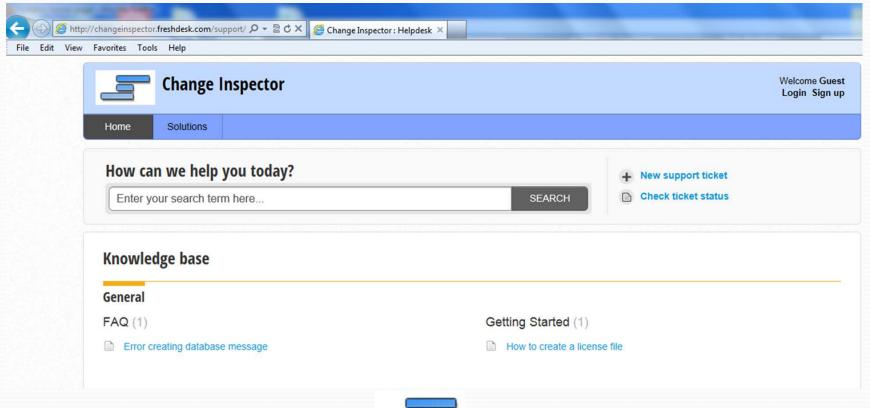
Project/Schedule Options

Project
 Details and
 Schedule
 Settings are
 included as
 two new
 reports

A	А	В	С
1	Project details	Base	Revised
2	Unique ID	1750	1800
3	Fiscal Year Begins		
4	Resources Edit Percent Complete	Y	Y
5	Can resources assign selves to activities	Y	Υ
6	Can resources mark activities completed	Y	Υ
7	Can assign resource multiple times to activity	Y	Υ
8	Resources can mark assignments as completed	N	N
9	Resource can view activities from an inactive project	N	N
10	Project Check-out Status	N	N
11	Project Flag	Υ	Υ
12	Physical Percent Complete uses Steps Completed	N	N
13	Cost Qty Recalc Flag	N	N
14	Contains Summarized Data Only	N	N
15	Enable Summarization	Υ	Υ
16	Code Separator		
17	Default Percent Complete Type	CP_Drtn	CP_Drtn
18	Project ID	UPDATE01	UPDATE02
19	Default Cost Account		
20	Original Project		
21	Source Project		
22	Baseline Type		
23	Default Calendar	2630	2732
24	Project Baseline		
25	Activity ID Suffix	1000	1000
Report Title / Schedule Dashboard Schedule Settings Project Details Added			

Tech Support Website

http://changeinspector.freshdesk.com





What's Next?

- Additional reports and data
 - User Defined Field Comparison
 - Resource & Cost Comparison
 - Notebook item Comparison
 - Calendar Detail Comparison
 - Include Activity Codes in reports
- Float distribution charts and graphs
- Advanced database login with P6 access rights
- Graphical review of added/deleted relationships

